

ArtThread Gallery Help

Using the the Features of the Art Detail page

When you click on an image in the Gallery you arrive here, where you can look at the art in its largest form. Click the art again for a cool "lightbox" effect. To the right of the image is the dashboard for making your art connections on the Gallery, shown below.

Making the connection

Title of the art

User name of the artist

Artist's comment on the art

Thread count

Thread Name

Mini-Thread View

Add to this Thread

Respond to this Piece

Add New Art

Clouds

robroth

from both sides


View Thread


Add this Artwork to My Favorites


Share this artwork with a friend!

There are 13 pieces of art in this thread

Amelia Island







»

»

1 / 2

Add to this Thread:

Add to the conversation by placing your art in the thread this art belongs to.

Respond to this Piece:

Inspired by this piece? Respond directly to this art. The person who placed it will get a message saying they have a response!

Add New Art:

Before you can Add to the Thread or Respond to a Piece you will need to have your art in My Gallery. Choose Add New Art and upload all you want! You can come back to this piece easily - it will be the first one in the View History in My Gallery.

Mini-Thread View:

This is a small slice of the Thread this art belongs to. In this case, the art is in the Amelia Island Thread, and there are a total of 13 pieces in that Thread. Use the arrows to browse the Thread from here, or choose View Thread for the whole picture.